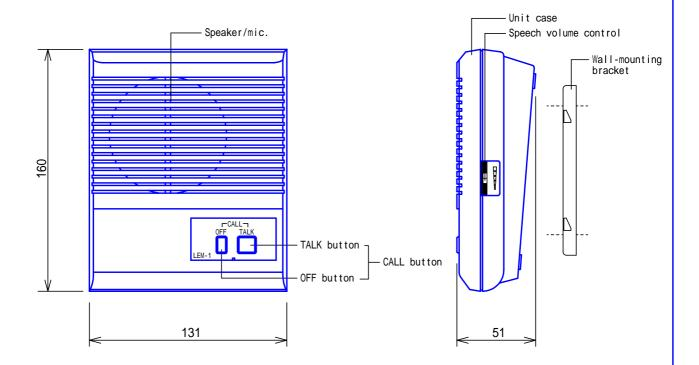
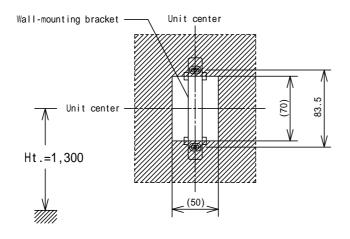
# PRODUCT DRAWING



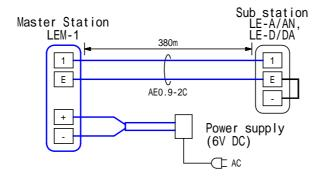
# MOUNTING



Cable inlet opening; As provided for single-gang mounting

DESCRIPTION	FIG. NAME		UNIT	DATE
MASTER STATION(1-call)	PRODUCT DRAWING		mm	3 February, 2003
MODEL NO.	FIG.NO.	PAGE	REVISION	AIRIAARE
LEM-1	57084311-1-2	1/2	2	AIPHONE

## WIRING DIAGRAM



#### RESTRICTIONS

LEM-1 can not be power-sourced to Batteries nor AC mains. (Only 6V DC power supply is useable.)
Shorting link between E & - shall not be removed.

## **FUNCTIONS**

Calling & communication with a Sub station.

To call; Depress both OFF & TALK buttons to ring with tone or depress "TALK" to transmit direct voice. To communicate; Depress "TALK" to transmit and release to receive. Depress OFF button to end communication, putting in standby so as be called audibly.

# **SETTING**

LEM-1

Adjust communication volume control ...... with Speech volume control (sliding, low to high).

## **SPECIFICATIONS**

01 2011 10/1110110							
Power source	6V DC. Supplied from a Power supply PS-0602D.						
Current consumption	200mA(max.).						
Type of communication	Open voice press-to-talk communication.						
Output	350mW.						
Calling capacity	1 Sub station (any LE).						
Call tone	Mono tone & vocal calling. Mono tone only from Sub.						
Mounting	Desk-top use or surface wall mount.						
Electrical box	Single-gang box.						
Housing	Plastic.						
Unit color	White & gray, two-tone.						
Weight	300g(approx.).						
Remarks	Configures Master-selective system for 1 Sub station.						
DESCRIPTION		FIG. NAME		UNIT	DATE		
MASTER STATION(1-call)		SPEC./WIRING/RESTR./FCN./SETTING		mm	3 February, 2003		
MODEL NO.		FIG.NO.	PAGE	REVISION	AIRUANE		

57084311-2-2

2/2

**AIPHONE**