# PRODUCT 35000 SERIES

HEAVY DUTY MAGNETIC DOOR HOLDER FIRE RATED WITH EXTENSION



### PRODUCT DESCRIPTION

Fire and smoke door magnetic holder, 40kg holding force, titanium alloy surface finished, elegant appearance. Installed on fire and smoke doors in projects where doors are required to be held in the open position for both pedestrian and general traffic, the devices have to be linked into a buildings fire/smoke alarm system.

When an alarm occurs, power is removed from the devices and the doors are returned to the closed condition, preventing the spread of fire and/or smoke to other areas. The devices are fire tested to a rating of 4 hours and are supplied either 12 or 24VDC.

35000 SERIES

#### **TECHNICAL DETAILS**

| PART NO.        | 35770/150/S  | 35771/150/S  | 35770/300/S  | 35771/300/S  |
|-----------------|--|--------------|--|--------------|
| FUNCTION        | Heavy duty 150mm extension<br>wall mount magnetic door holder              |              | Heavy duty 300mm extension<br>wall mount magnetic door holder              |              |
| HOLING FORCE    | Up to 40kg   |              |  |              |
| VOLTAGE/CURRENT | 12VDC/100mA  | 24VDC/50mA   | 12VDC/100mA  | 24VDC/50mA   |
| SIZE            | D= 207 x W= 90 x H= 90mm   |              | D= 355 x W= 90 x H= 90mm   |              |
| PART NO.        | 35770/150/90   | 35771/150/90 | 35770/300/90   | 35771/300/90 |
| FUNCTION        | Heavy duty 150mm 90° extension, wall<br>& floor mount magnetic door holder |              | Heavy duty 300mm 90° extension, wall<br>& floor mount magnetic door holder |              |
| HOLING FORCE    | Up to 40kg   |              |  |              |
| VOLTAGE/CURRENT | 12VDC/100mA  | 24VDC/50mA   | 12VDC/100mA  | 24VDC/50mA   |
| SIZE            | D= 117 x W= 90 x H= 176mm  |              | D= 117 x W= 90 x H= 324mm  |              |

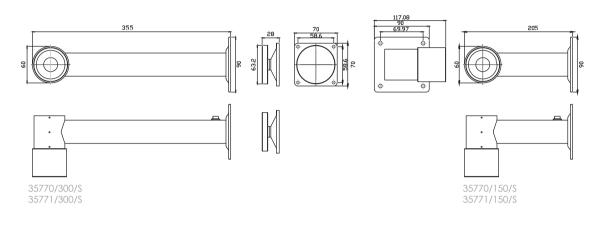
### PRODUCT FEATURES

- Fire rated
- Up to 40kg holding force
- 12 and 24VDC options
- Floor mount and wall mount options
- 2 year warranty

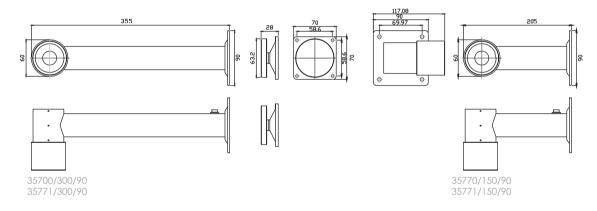


# PRODUCT DIMENSIONS AND INSTALLATION

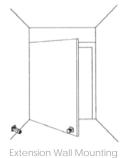
WALL MOUNT



FLOOR MOUNT



TYPE OF INSTALLATION



Floor Mounting



Wall Mounting